
Scott E. Bennett, P.E. Director





ARDOT Quick Facts



3rd Largest State Agency

(3,698 Employees)

Maintains

16,418 miles of Highway 7,335 Bridges

Central Offices in Little Rock

10 Districts Statewide



Strategic Plan

Core Values

Safety

- Safety first in all we do

Public Service

- Focus on the greater good

Teamwork

- One vision through collaboration and communication

Quality

Deliver reliable transportation solutions

Integrity

Commitment to ethics and transparency

Efficiency

- Achieve maximum benefit through fiscal responsibility

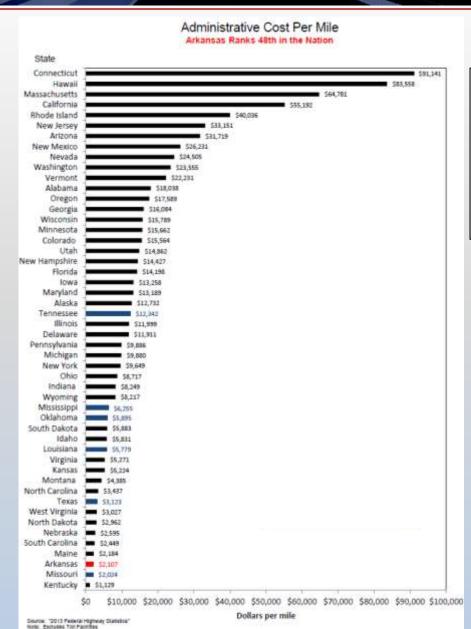


Provide safe and efficient transportation solutions to support Arkansas' economy and enhance the quality of life for generations to come.

Adopted June 7, 2017



Efficiency



Arkansas = \$2,107

Surrounding States Average = \$4,334

National Average = \$9,224

Arkansas has the

3rd Lowest

Administrative Cost Per

Mile

in the Nation



Employment Levels Efficiency









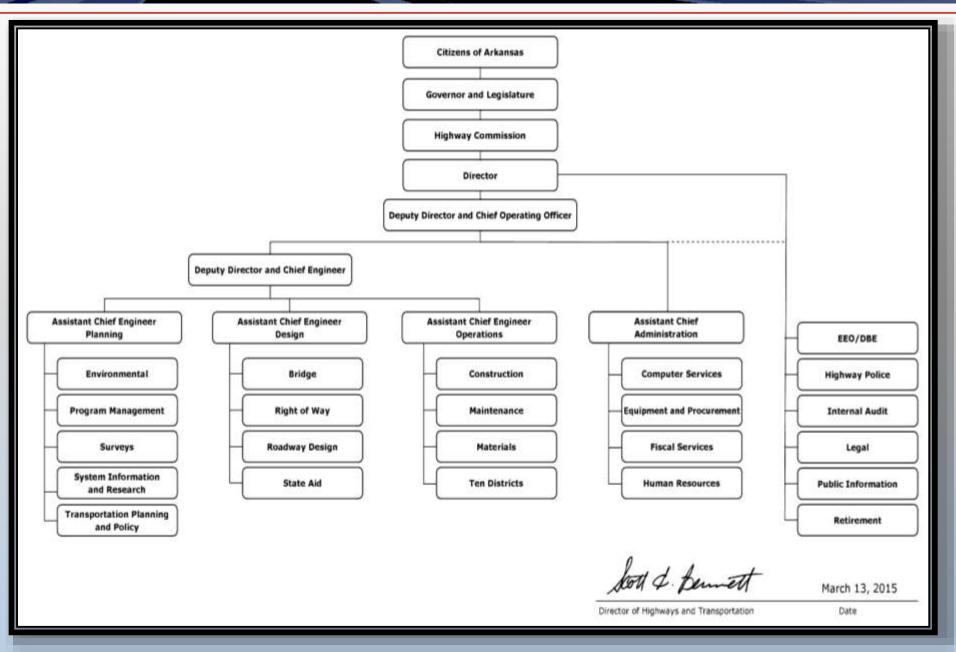






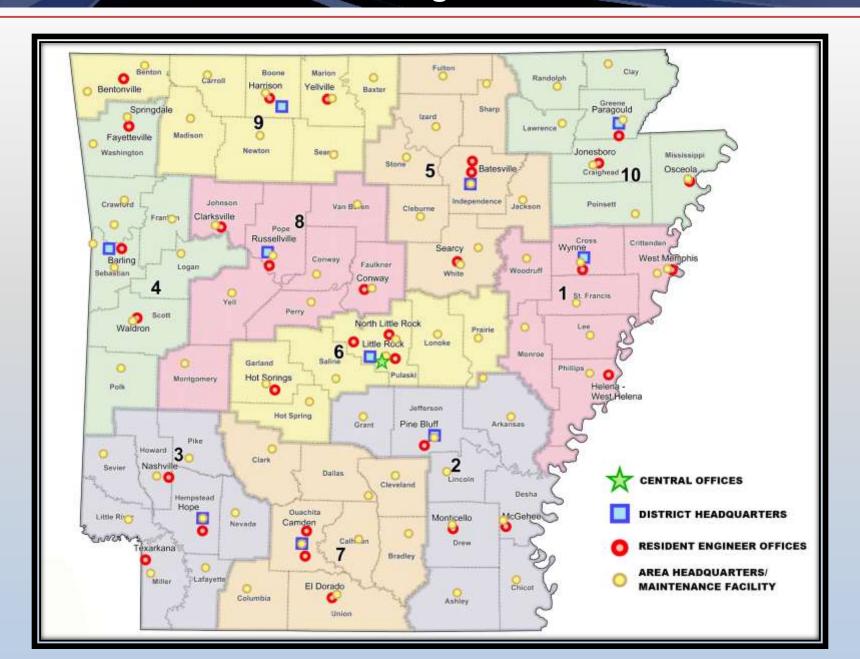


Organization Chart

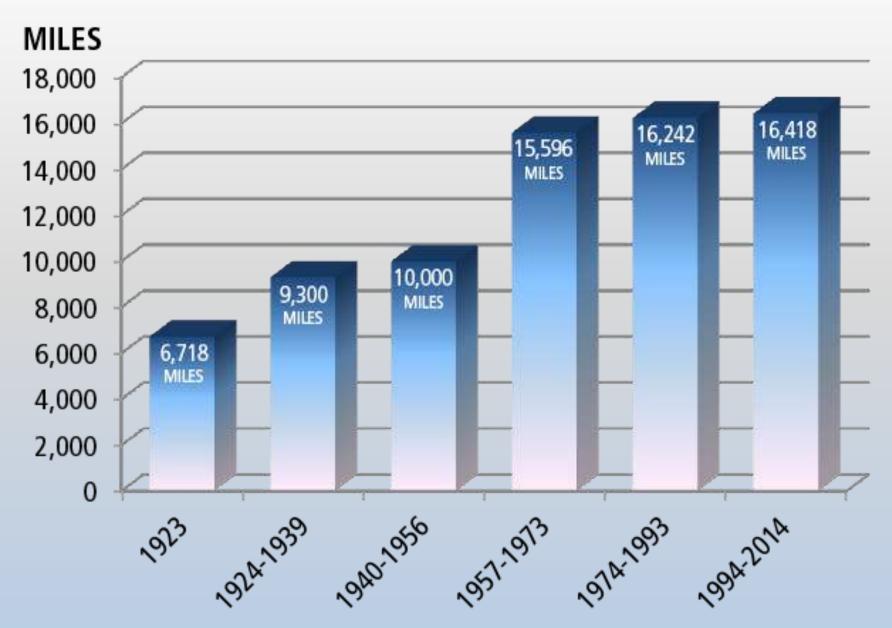




District Organization



GROWTH OF THE HIGHWAY SYSTEM







Promises











1999 Interstate Rehabilitation Program



50 Projects
356 Miles
\$973 Million

Prior to Program
63% Poor or
Mediocre

After Program 72% Good



2011 Interstate Rehabilitation Program

Completed

45 Projects 290 Miles \$997 Million

Under Construction

6 Projects 33 Miles \$264 Million

Scheduled

28 Projects 171 Miles \$261 Million





2012 Connecting Arkansas Program

Completed

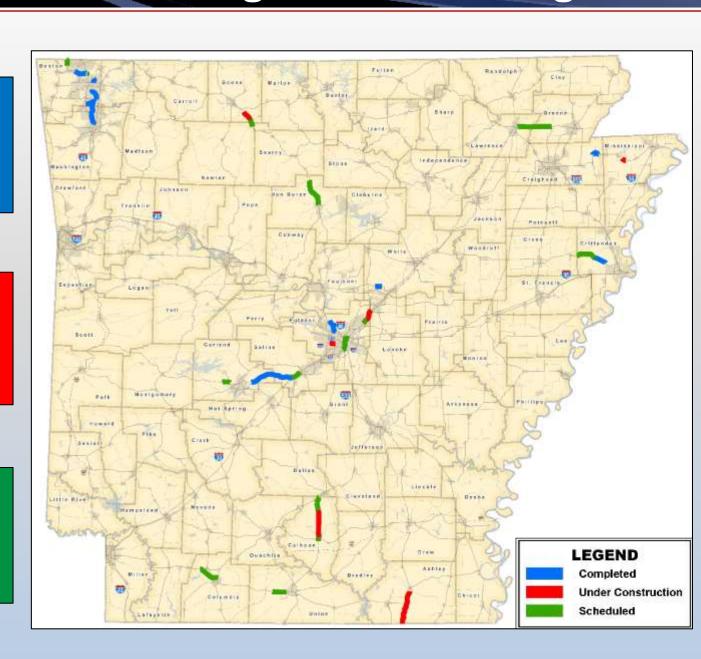
11 Projects 61 Miles \$432 Million

Under Construction

8 Projects 40 Miles \$347 Million

Scheduled

17 Projects 85 Miles \$1.2 Billion





1/2 Cent Sales Tax Turnback Funds

Saline County

Received \$5.1 Million to date Projected to Receive \$5.4 Million Total \$10.5 Million (Ending in 2023)

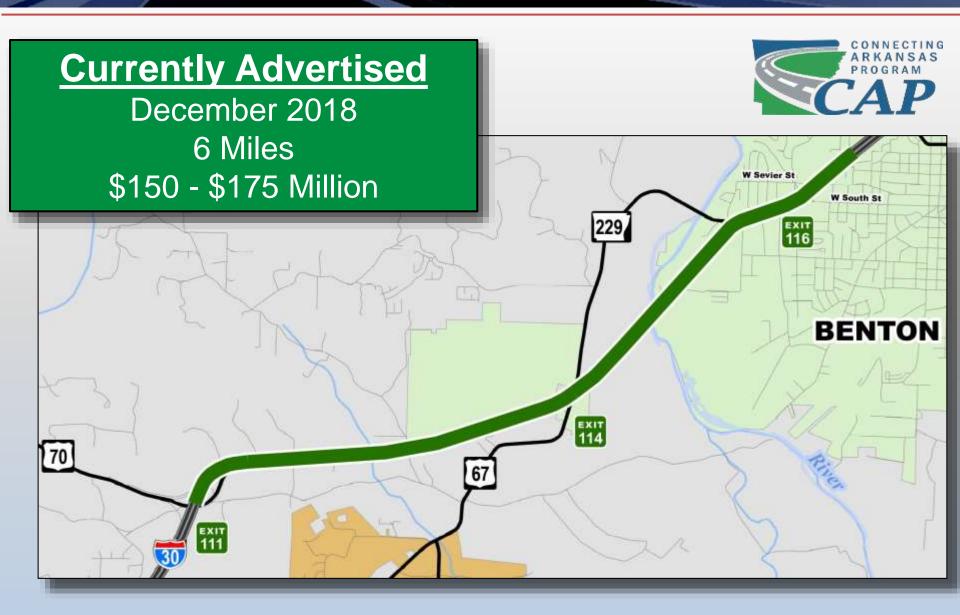


City of Benton

Received \$3.2 Million to date Projected to Receive \$3.4 Million Total \$6.6 Million (Ending in 2023)

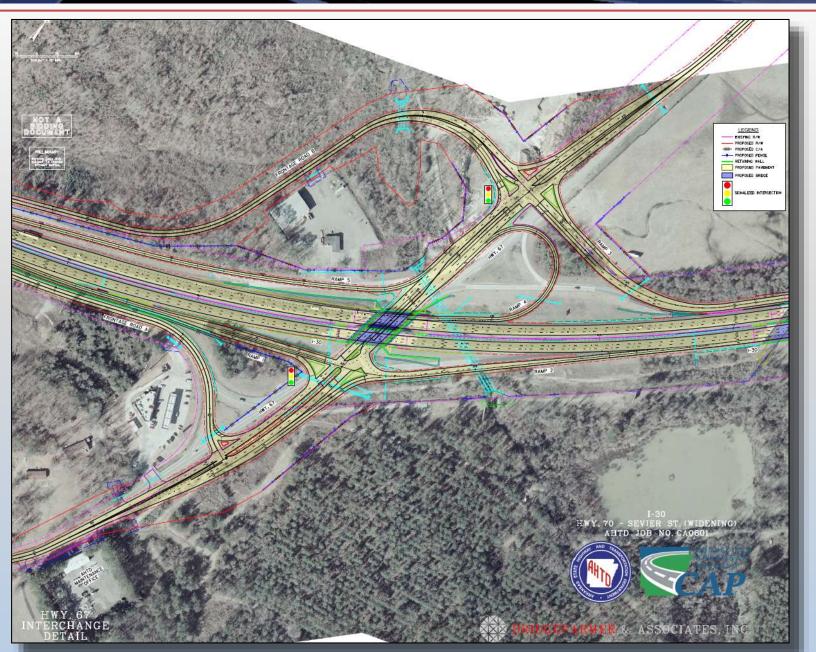


Interstate 30



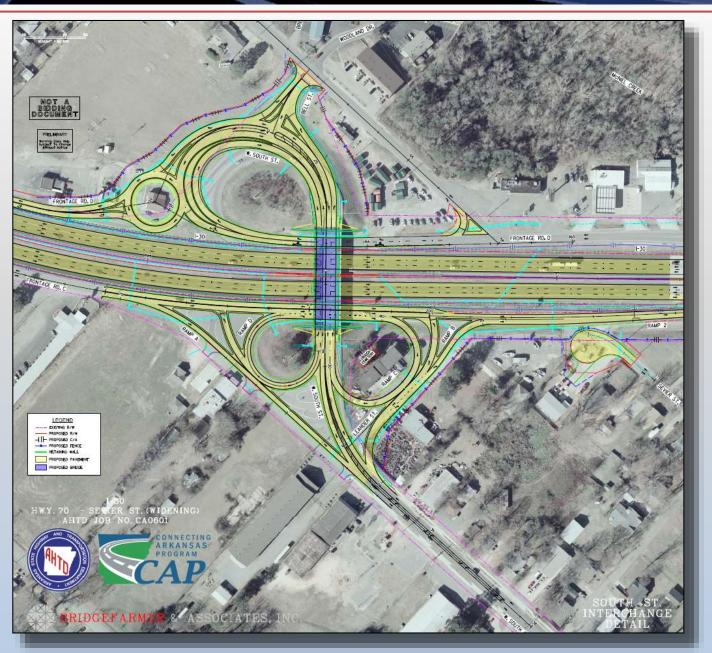


Interstate 30 – Exit 114 (Haskell)





Interstate 30 – Exit 116 (Sevier/South Street)









Interstate 30 / Interstate 430

Completed

2 Projects \$38 Million







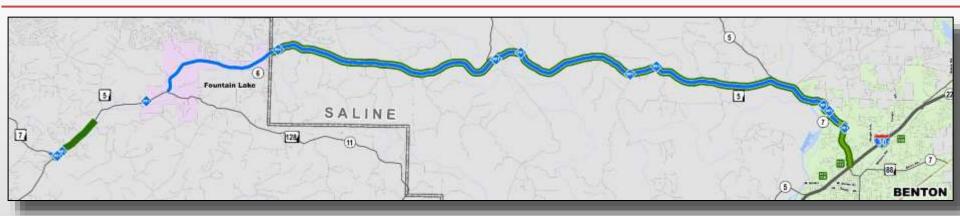
U.S. Highway 70











Completed

2 Projects24 Miles\$8 Million

Scheduled

3 Projects
21 Miles
Estimate \$11 Million



Programmed

1 Mile Estimate \$10 - \$15 Million



Under Construction

2 Miles \$17 Million





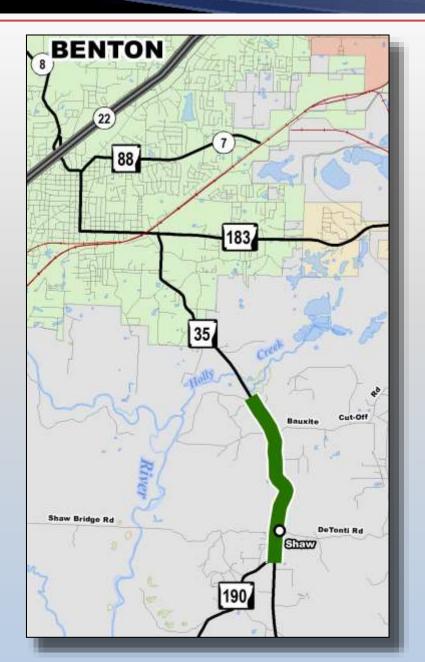







Scheduled
Early 2019
2 Miles

Estimate <\$1 Million







Challenges

≥12th largest system in the country

>42nd in highway revenue per mile.

>\$9.2 billion in needs

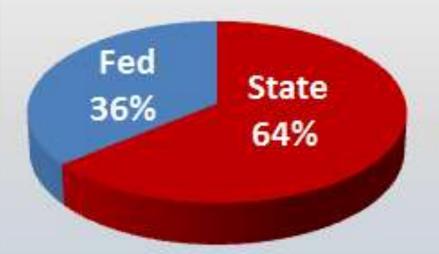
>\$4.4 billion in available revenue

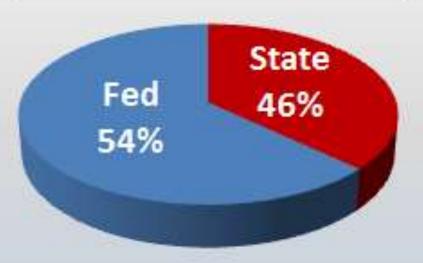


Federal vs. State Funding













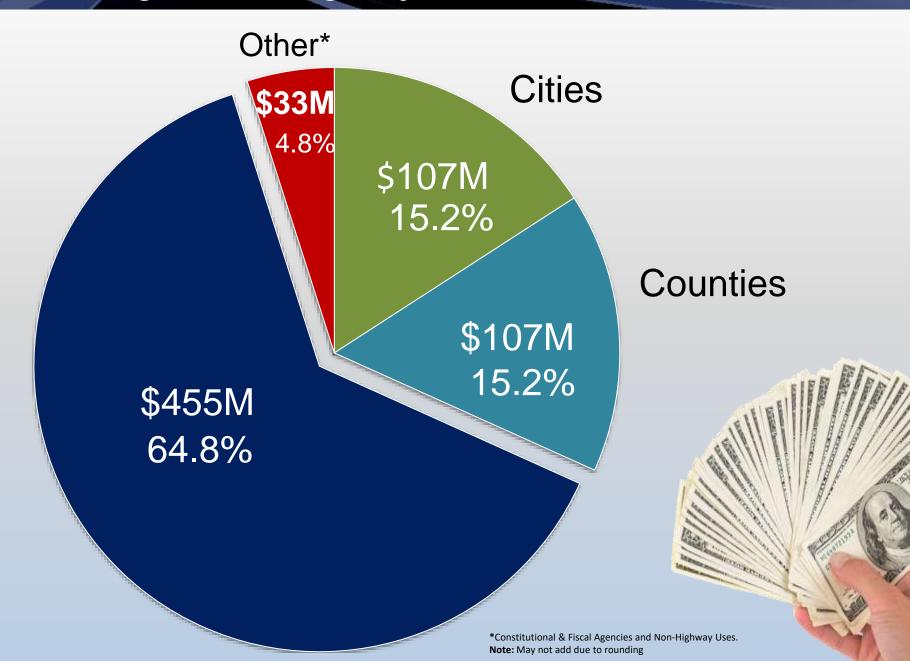
Current Hwy. Funding Sources

State

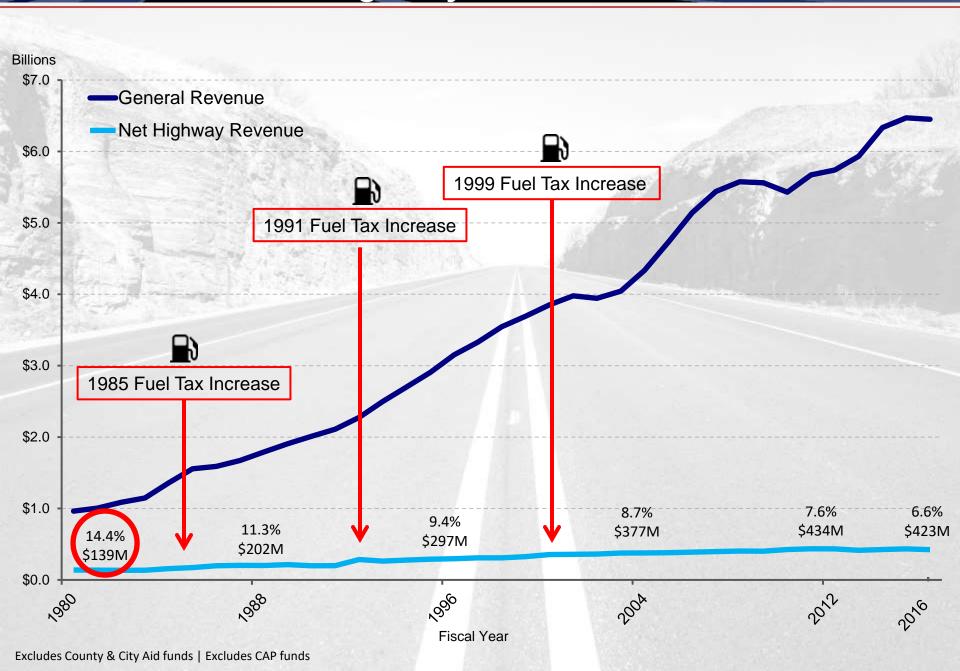
Per-Gallon Motor Fuel Taxes
Vehicle Registration Fees
License/Permit/Inspection Fees
Severance Taxes
Temporary Sales Tax Increase



Average Annual Highway User Revenue Distribution

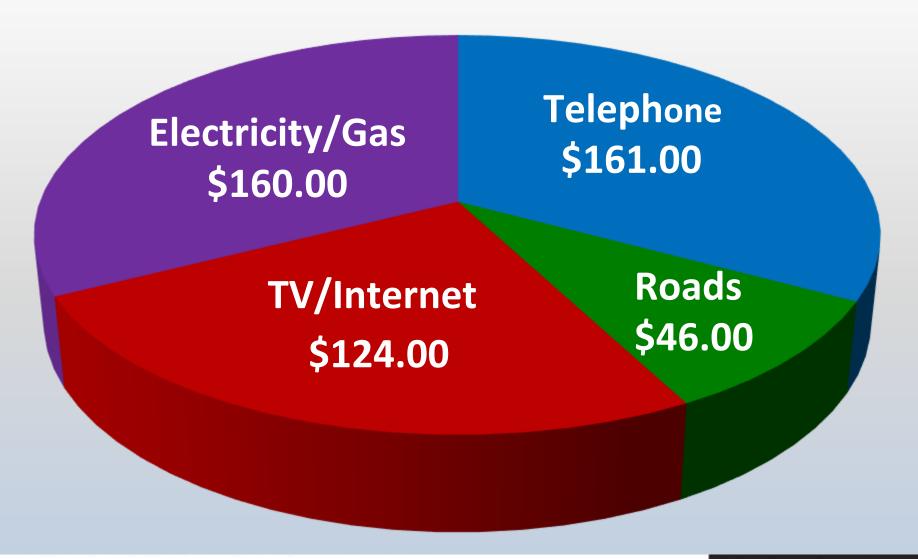


Percent of Highway vs. General Revenue





Average Monthly Household Expenditures





SIGNIFICANT LOSS OF PURCHASING POWER

Sample of Nominal Prices Relative to Federal Gas Tax, 1993 and 2010

ITEM	UNIT/DESCRIPTION	1993	2010	PERCENT CHANGE
College Tuition	Average Tuition and Required Fees	\$ 3,517	\$ 9,136	160%
Gas	Per Gallon	\$ 1.12	\$ 2.73	144%
Movie Ticket	Average Ticket Price	\$ 4.14	\$ 7.89	91%
House	Median Price	\$ 126,500	\$ 221,800	75%
Bread	Per Pound	\$ 1.08	\$ 1.76	62%
Income	Median Household	\$ 31,272	\$ 49,167	57%
Stamp	One First-class Stamp	\$ 0.29	\$ 0.44	52%
Beef	Per Pound of Ground Beef	\$ 1.57	\$ 2.28	46%
Car	Average New Car	\$ 19,200	\$ 26,850	40%
Federal Gas Tax	Per Gallon	\$ 0.184	\$ 0.184	0%

Sources: U.S. Census Bureau, U.S. Department of Transportation, U.S. Postal Service, U.S. Department of Commerce, U.S. Department of Education, National Association of Theater Owners








\$10,000,000 Overlay Program

THEN

23 years ago, in 1995, 200 miles of Highway could be overlaid.

NOW

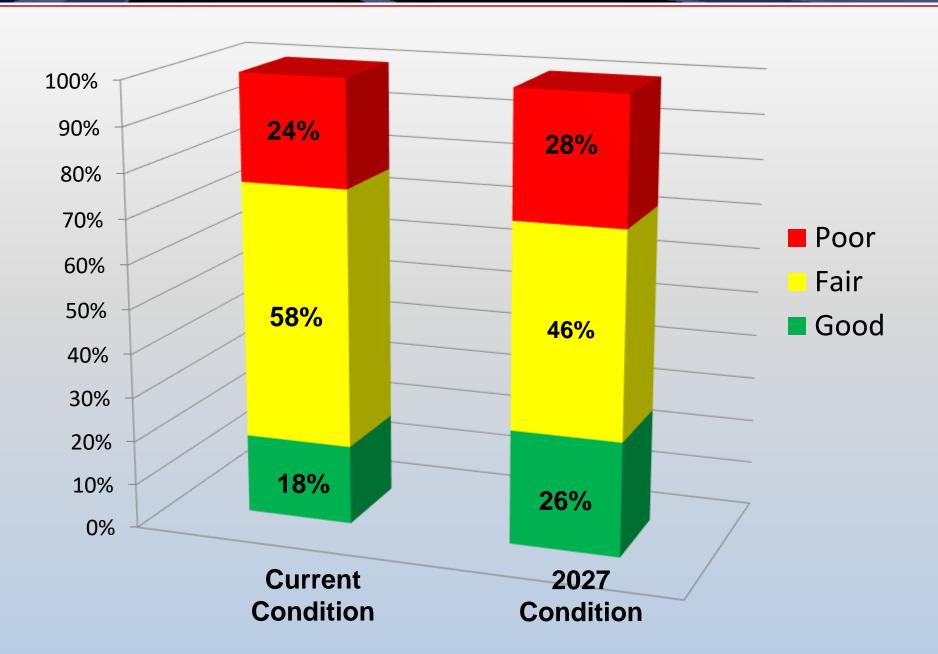
As of 2017, using the same resources, only **54 miles** of Highway could be overlaid.







All State Highways – Including Interstates



Pay a Little Now

Pay a Whole Lot Later



Overlay
\$100,000
per lane mile



Reconstruction \$1,500,000 per lane mile



"... 70% of our highway, road and street funding comes from a consumption-based tax, while it is a national goal to reduce consumption. The trend... is simply a losing proposition. We're moving backwards."

-Final Report, Dec 2010



Blue Ribbon Committee Recommendations



- Reissue GARION Londs for Interstate Rehabilitation Programmer
- State Aid Distants for Cities
- Temporary Christiant General Sales Tax to Funda Multi-Year Construction Program
- Transfer Sales Tax on New and Used Vehicles,
 Auto Repair Parts and Services, Tires and Batteries



2013 Proposed Legislation

нв 1418 Revenue Transfer

Transferred sales tax on new and used vehicles to

the Highway Department fund phased in over 10 years.



FAILED TO GET OUT OF THE HOUSE COMMITTEE

90 SPONSORS



2015 Proposed Legislation

HB 1346 REVENUE TRANSFER

Transferred sales tax on new and used vehicles to the Highway

Department fund phased in over 10 years AND transferred the natural gas severance tax revenue from the Highway Department fund into a newly created higher education workforce development fund.




PASSED THE HOUSE COMMITTEE

PULLED BEFORE A VOTE ON THE HOUSE FLOOR



Governor's Working Group on Highway Funding





"An efficient transportation system is critical for Arkansas' economy and the quality of life of the state's residents."



Governor's Highway Funding Working Group

Funding Targets

- ✓ Immediate: \$ 50 Million
- ✓ Short-term (0-3 years): \$110 Million
- ✓ Mid-term (3-5 years): \$250 Million
- ✓ Long-term (6-9 years):

\$400 Million

All figures are annual amounts for state highways.



2016 Special Session







Actual Compared to Projected

Act 1 - Arkansas Highway Improvement Plan of 2016

	FFY16	FFY17	FFY18	FFY19	FFY20		
2016 Special Session (x \$1 M)							
Long Term Reserve Fund or Arkansas Rainy Day Fund	40.0	20.0	21.9				
Securities Reserve Fund		1.7	20.0	? 20.0	? 20.0		
Redirect the \$4 Million of the Diesel Tax that goes to General Revenue to Highways (70/30 split)		0	2.7	2.7	2.7		
Eliminate the State Central Services Deduction from 1/2 Cent Sales Tax (70/30 split)		5.4	5.8	5.4	5.4		
Allocate up to 25% of Future GR Surplus to Highways		3.9	0	?	?		
Total Received	41.5	31.3	50.4	?	?		
Total Projected	41.5	76.1	76.1	76.1	76.1		
Difference	0	(44.8)	(25.7)	?	?		



2017 Proposed Legislation

HB 1726 BOND ISSUE

Authorizes the State Highway Commission to issue boards for

highway

maint lance and

inprovements,

u on approval by voters in a tatewide election.

НВ 1727 GAS TAX

Establishes additional

fuel sales tax atch

wholesale level to be levied, only if the State Highway Commission is authorized by a statewide vote to issue highway maintenance and in provement bonds.

OBSTACLE

Arkansas Legislative Audit

- Arkansas Legislative Audit Review of Highway Funding
- Purpose:
 - ✓ To review and verify ARDOT information, estimates and calculations related to highway funding
- Report Objectives:
 - ✓ History of funding sources
 - ✓ History of construction and maintenance costs
 - ✓ State match needed for Federal funds
 - ✓ Additional State revenue to meet system preservation needs
 - ✓ History of bond activities



Note: Amounts shown are rounded.

Arkansas State Legislative Audit

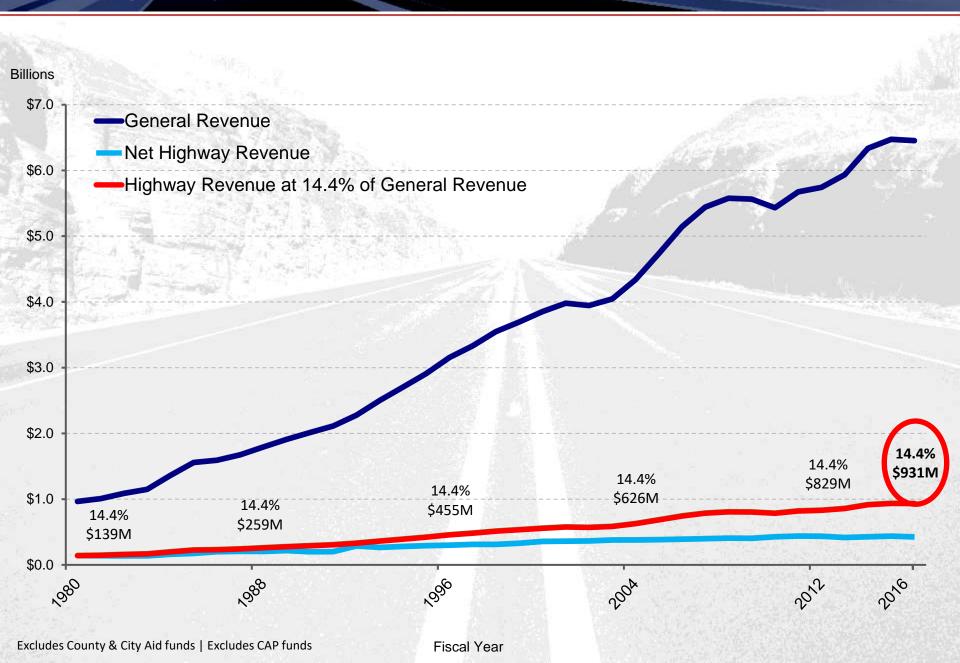
Exhibit III

Arkansas Department of Transportation (ARDOT)
Summary of Annual State Funds Needed to Meet
Proposed Highway Construction Plan Over a 10-Year Period

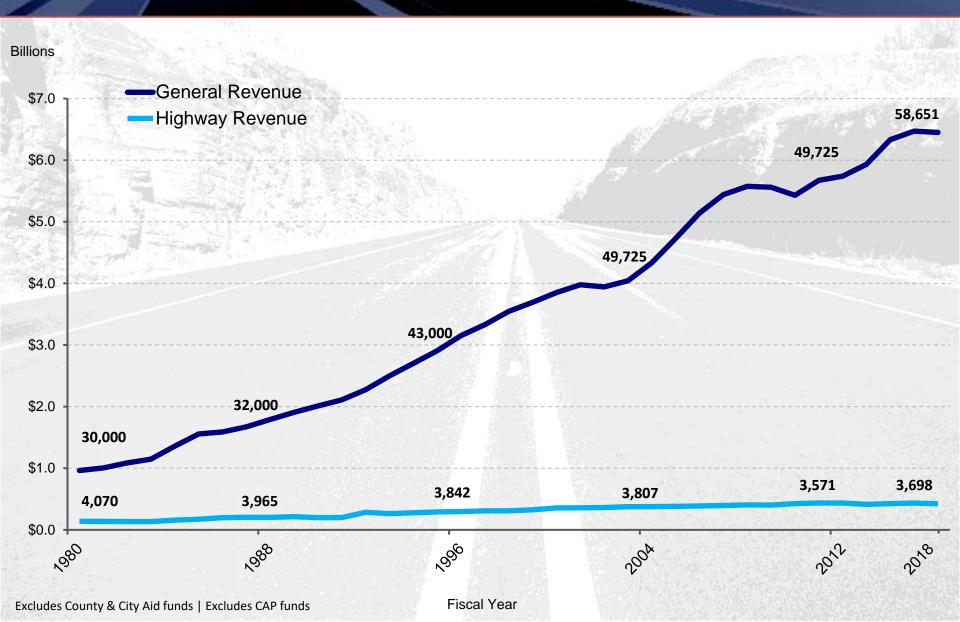
Description	Annual Funds Needed for Highway Construction Plan	Annual Funds Available for Highway Construction	Additional Annual State Revenues Needed for Highway Construction Plan
System Preservation Pavement Bridges Total System Preservation	\$ 387,000,000 117,000,000 504,000,000	\$ 137,000,000 90,000,000 227,000,000	\$ 250,000,000 27,000,000 277,000,000
Capacity Relief	305,000,000	157,000,000	148,000,000
Safety Improvements	86,000,000	44,000,000	42,000,000
Maintenance Equipment upgrades Facilities upgrades Intelligent Transportation System (ITS) Total Maintenance	19,000,000 8,000,000 3,000,000 30,000,000	19,000,000	8,000,000 3,000,000 11,000,000
Totals	\$ 925,000,000	\$ 447,000,000	\$ 478,000,000

\$ 478,000,000

Highway Revenue at 14.4% of General Revenue



Highway vs. General Revenue Compared to Employment Levels





Possible Potential New Program Discussion



Possible Hwy. Funding Sources State

Increase Motor Fuel Taxes
Increase Registration Fees
Sales Tax on Motor Fuels
Road User Revenue Transfer
Permanent Sales Tax Increase
Other???





Options for Generating Additional Revenue for Highways

Source	\$400 Million for Highways ⁽¹⁾	
Fuel Tax	28.4¢	
Sales Tax on Fuel (wholesale)	16.67%	
Registration Fee	\$208	
General Sales Tax ⁽²⁾	1.16%	

¹ Amount shown is annual net to highways – after deduction for CFA/CSF and 30% to cities and counties.

² Transfer of 4.5% ("general" portion of statewide sales tax)

Other Considerations

Alternative Fuels

Definition

Methanol, Ethanol and other Alcohols

Blends of Alcohol with Gasoline

Compressed Natural Gas and Liquefied Natural Gas

Liquefied Petroleum Gas (Propane)

Hydrogen

Electricity

Pure Biodiesel

Promotion Versus Parity Issue

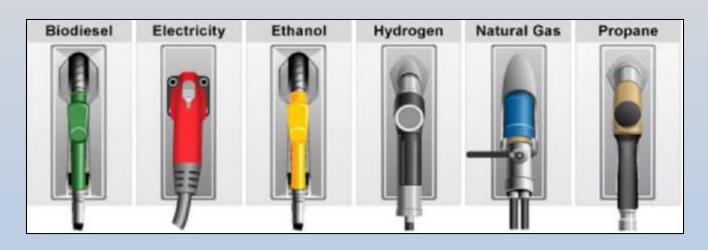
Complex

Annual Flat Fee?

Energy-Based Consumption?

Vehicle Miles Traveled?

Tolls?



Other Considerations

Bond Financing Pros

Funds immediately available

Bond Financing Cons


Interest costs erode your buying power

	<u>Total Spent</u>	<u>Principal</u>	<u>Interest</u>	
IRP	\$ 762.5 million	\$ 575.0 million	\$ 187.5 million	
Interest as a percentage of total cost			24.60%	
	<u>Total Spent</u>	<u>Principal</u>	<u>Interest</u>	
CAP	\$ 620.2 million	\$ 468.9 million	\$ 151.3 million	
	Interest as a percentag	24.39%		



Citizens Opinion Survey

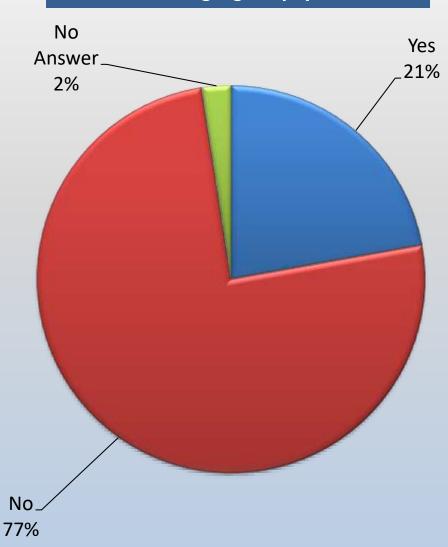
CITIZENS OPINION MAIL OR EMAIL RESPONSES TO ANDOT Public Information P.O. Box 2261 Little Rock, AR 72203 ON HIGHWAYS IN ARKANSAS infe@ardot.ar.gov Are you satisfied with the condition of the existing state highway system? OYes ONd What highways in your area need improvements, and what type of improvements do they need? Priority 1: Priority 2: Priority 3: Priority 4: If you want better highway conditions, the Arkansas State Highway and Transportation Department will need additional funds. Would you support a new highway program that would generate additional revenue? OYes Which of the following sources do you recommend be utilized in obtaining additional funds (check all that apply): O Increase in gas tax O Increase in diesel tax O Increase in sales tax (dedicated to highways) O Increase in registration fees O Add sales tax on wholesale price of motor fuels O Transfer existing sales and use tax on motor vehicles and related parts and service (currently collected but not paid to highways) O Other: Would you be willing to sign a petition to put a highway revenue proposal on the 2018 general election ballot? O Yes How did you hear about this survey OTV/Radio/Print OWebsite/Search Engine O Presentation O Social Media OFamily or Friend OOther: Optional: Name: Address: City, State, Zip:



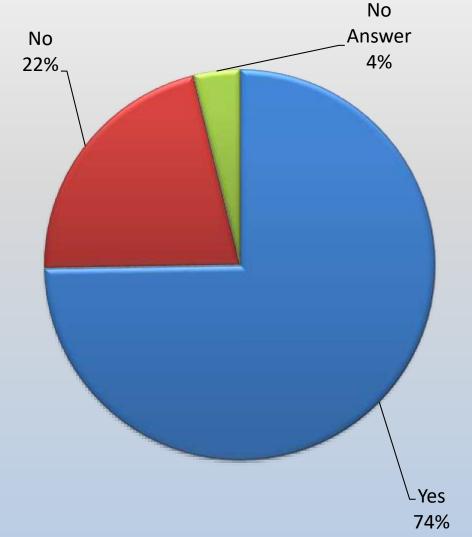


Survey Results

Are you satisfied with the condition of the existing highway system?



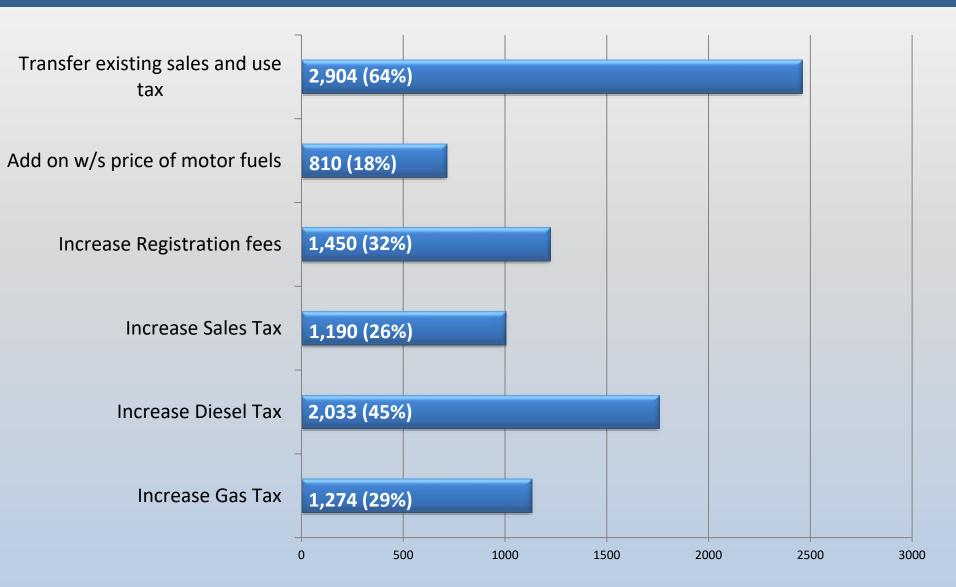
Would you support a new highway program that would generate additional revenue?





Survey Results

Which of the following sources do you recommend be utilized in obtaining additional funds?





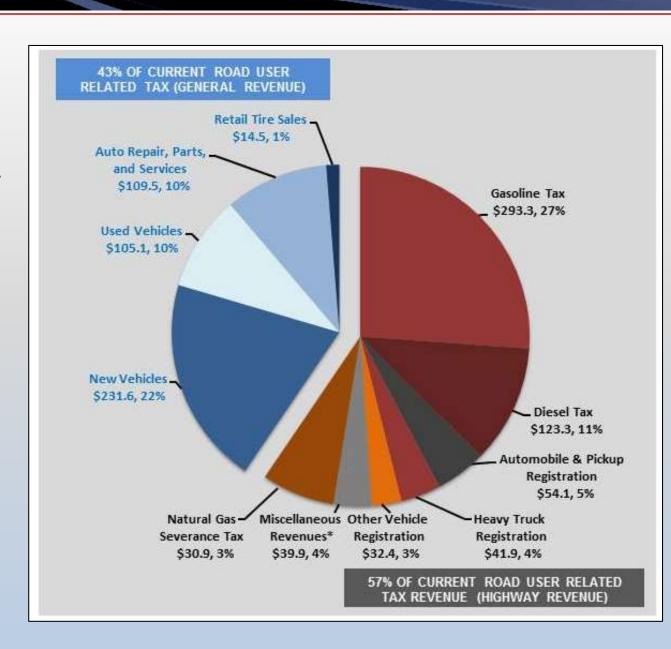
Road User Related Tax Revenue (SFY 2016)

Total Road User Revenue \$1,076.5 Million

Distribution:

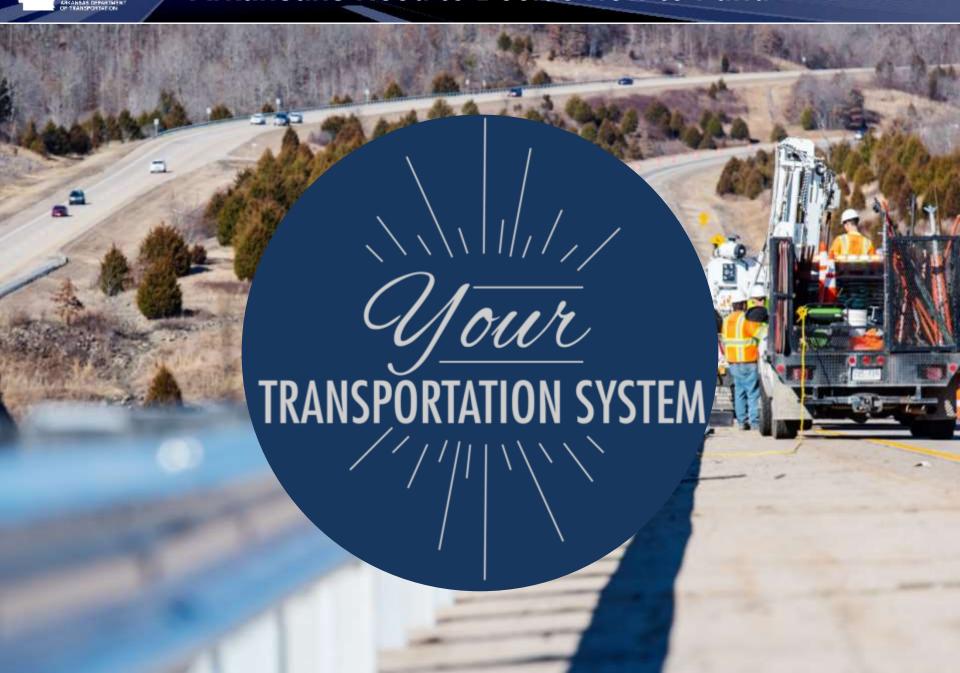
General Revenue \$460.7 Million (43%)

Highway Revenue \$615.9 Million (57%)





Arkansans Need to Decide How to Fund





Arkansas Department of Transportation

- ArDOT.gov
- ConnectingArkansasProgram.com
- Vimeo.com/myARDOT
- IDriveArkansas.com
- Twitter.com @myARDOT









